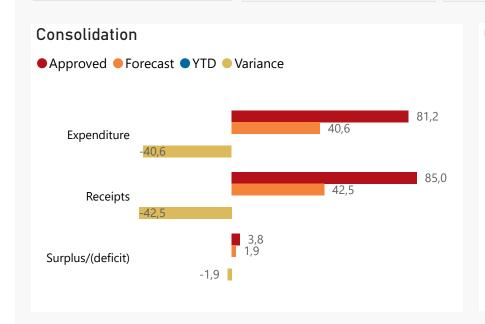
Overview - Public Entities Quarterly Reporting

Approved spending Surplus/(deficit)
81,2 (Blank) 3,8

R billion
R million
R thousand





Composition of receipts

Quarter

2

Cluster

All

Department

Water and Sanitation

Entity

Overberg Water

Composition of spending

Approved receipts

85,0

(Blank)


Functional grouping

Spending by PFMA schedule

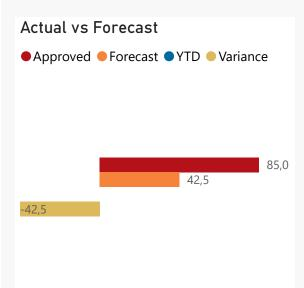
Public Entities Receipts

Approved sales of G&S

(Blank) (Blank) (Blank) (Blank)



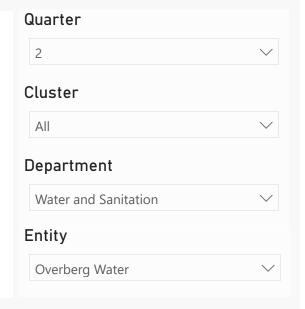




Composition of receipts



Top receipts items



Top 5 Transfers

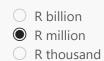
Level 3 Approved YTD % YTD ⊕ Tax receipts 85,0
Tay receipts 85.0
⊞ Tax receipts 85,0
Total 85,0

Public Entities Spending

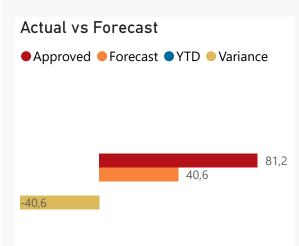
Approved CoE Approved G&S

32,5 (Blank) 48,7 (Blank)

Approved transfers
(Blank) (Blank)

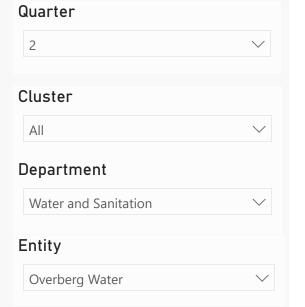






Composition of spending





Capital assets

